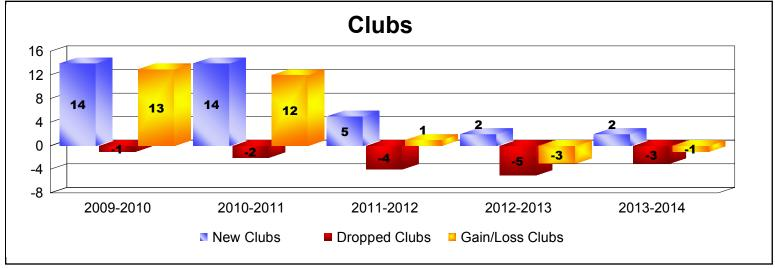
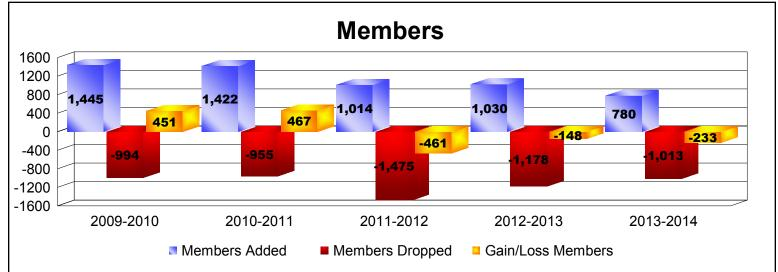
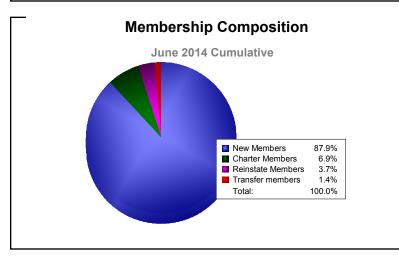
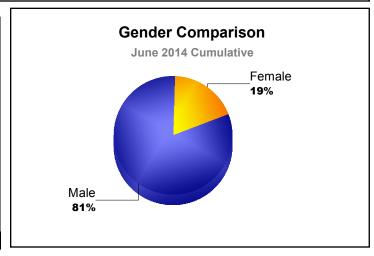
District 354 B As of June 2014 Cumulative

Year	New Clubs	Dropped Clubs	Gain/ Loss Clubs	New Members	Charter Members	Reinstate Members	Transfer Members	Total Member Added	Total Members Dropped	Gain/ Loss Members
2009-2010	14	-1	13	1022	400	15	8	1445	-994	451
2010-2011	14	-2	12	968	392	52	10	1422	-955	467
2011-2012	5	-4	1	851	132	24	7	1014	-1475	-461
2012-2013	2	-5	-3	928	45	50	7	1030	-1178	-148
2013-2014	2	-3	-1	686	54	29	11	780	-1013	-233
Average	7	-3	4	891	205	34	9	1138	-1123	15









MBR0065 Page 1 of 1 9/2/2014 12:30:47PM